

# .049"(1.25mm) Pitch Wire-to-Board Connector

#### **Specifications:**

- Current rating: 1A
- Voltage rating: 100V AC, DC
- Dielectric withstanding voltage: 500V AC/minute
- Insulation resistance: 500MΩ min.

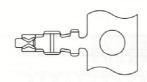
- Contact resistance: 20mΩ max.
- Ambient temperature range: -25  $^{\circ}$ C ~ 85  $^{\circ}$ C

(including temperature rise)

• UL file No.: E114003

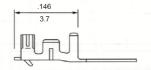
## **9811T Series**Crimp Terminal

- Material: Phosphor bronze
- Finished: Tin-plated
- Used in ALEX 9812-N, 9815-N series housings
- Wire range: AWG #28 ~ #32
- Thickness: 0.15mm



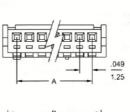


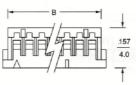




## **9812-N Series** Single Row Housing

- 2 ~ 15 circuits available
- Material: Nylon 66, UL 94V-0
- · Accepts ALEX 9811T terminal
- Mates with ALEX 9813-N, 9814-N headers







inches

mm

#### Dimensional Information - in ( mm )

Circuits	Dim. A	Dim. B	Circuits	Dim. A	Dim. B	Circuits	Dim. A	Dim. B
2	0.049 (1.25)	0.120 (3.05)	7	0.295 ( 7.50)	0.366 ( 9.30)	12	0.541 (13.75)	0.612 (15.55)
3	0.098 ( 2.50)	0.169 (4.30)	8	0.344 ( 8.75)	0.415 (10.55)	13	0.591 (15.00)	0.661 (16.80)
4	0.148 (3.75)	0.219 (5.55)	9	0.394 (10.00)	0.465 (11.80)	14	0.640 (16.25)	0.711 (18.05)
5	0.197 (5.00)	0.268 (6.80)	10	0.443 (11.25)	0.514 (13.05)	15	0.689 (17.50)	0.768 (19.50)
6	0.246 (6.25)	0.317 (8.05)	11	0.492 (12.50)	0.563 (14.30)		618 0 02 01	See a by Abbase



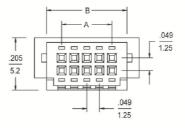
## .049"(1.25mm) Pitch Wire-to-Board Connector

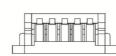
### 9815-N Series

#### **Dual Row Housing**

- 10, 20, 30, 40 circuits available
- Material: Nylon 66, UL 94V-0
- Accepts ALEX 9811T terminal
- · Mates with ALEX 9816-N series header

inches mm







#### Dimensional Information - in ( mm )

Circuits	Dim. A	Dim. B		
10	0.197 (5.00)	0.315 (8.00)		
20	0.443 (11.25)	0.561 (14.25)		
30	0.689 (17.50)	0.807 (20.50)		
40	0.935 (23.75)	1.053 (26.75)		

### 9816 Series

• 10, 20, 30, 40 circuits available

• .014"(0.35mm) square pin

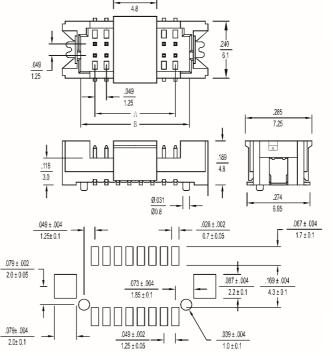
· Contact: Gold-flash brass pin Other: Gold-flash brass

· Insulation: Nylon 9T

Mates with ALEX 9815-N housing

## **Vertical Header, SMT**

#### inches mm



PCB Layout: Solider side

#### Dimensional Information - in ( mm )

•							
Circuits	Dim. A	Dim. B					
10	0.197 (5.00)	0.319 (8.10)					
20	0.443 (11.25)	0.565 (14.35)					
30	0.689 (17.50)	0.811 (20.60)					
40	0.935 (23.75)	1.057 (26.85)					